POWER YOUR FUTURE

AC1250





GENERATION

1250kVA / 1000kW POWERED by CUMMINS

DIESEL GENERATING SET 400/230 V - 50 Hz - 3 Phase

	MODEL		AC1250
Power Pf. 0.8	Standby	kVA	1250
		kW	1000
	Prime	kVA	-
		kW	

Standby: Continuous running at variable load for duration of an emergency. No overload is permitted on these ratings. In accordance with ISO 3046. Prime: Continuous running at variable load for unlimited periods with 10% overload available for 1 hour in any 12 hour period. In accordance with ISO 8528,ISO 3046.

✓ High quality, reliable and complete power unit

- ✓ Compact design
- ✓ Easy start and maintenance possibility
- Every generating set is subject to a comprehensive test program which includes full load testing, checking and provision of all control and safety shut down functions testing
- ✓ Fully engineered with a wide range of options and accessories: Canopy, sound proof canopy and on-road trailer





ENGINE

CUMMINS					
Model		KTA38G9			
Engine Power Output	kWm	1089			
at rated rpm	HP	1460			
Aspiration and Cooling		Turbocharged & Aftercooled			
Total Displacement	Litre	37.8			
No. of Cylinders and Build		12 V			
Engine Speed	rpm	1500			
Bore and Stroke	mmxmm	159x159			
Compression Ratio		13.9:1			
Governor		Electronic			
Fuel Consumption at standby power	L/hr	256			
Fuel Tank Capacity	Litre	Open: N/A/Canopy:1500			
Oil Capacity	Litre	135			
Coolant Capacity	Litre	279			
Radiator Cooling Air	m³/min	1560			
Air Intake – Engine	m³/min	78.54			
Exhaust Gas Flow	m³/min	212.4			

✓ Heavy duty Cummins diesel engine

✓ Four stroke, water cooled, turbocharged & aftercooled

✓ Direct injection fuel system

✓ Electronic Governor system

- ✓ 12/24 V D.C. starter and charge alternator
 ✓ Replaceable fuel filter, oil filter and dry element air filter
- ✓ Cooling radiator and fan

Starter battery (with lead acid) including Rack and Cables \checkmark

- ✓ Flexible fuel connection hoses and manual oil sump drain valve
- ✓ Industrial capacity exhaust silencer and steel bellows

Jacket water heater(at automatic models)
 Operation manuals and circuit diagram documents

ALTERNATOR

Design	Brushless single bearing, revolving field
Stator	2/3 pitch
Rotor	Single bearing, flexible disc
Insulation System	Class H
Standard Temperature Rise	125 - 163°C Continuous
Exciter Type	Self Excited
Phase Rotation	A (U), B (V), C (W)
Alternator Cooling	Direct drive centrifugal blower fan
AC Waveform Total Harmonic Distortion	No load < 1.5%. Non distorting balanced linear load < 5%
Telephone Influence Factor (TIF)	<50 per NEMA MG1-22.43
Telephone Harmonic Factor (THF)	<2%

✓ Brushless, single bearing system, flexible disc, 4 poles

✓ Insulation class H

✓ Standard degree of protection IP21 (*IP22/IP23 is available.)

✓ Impregnation with tropicalised epoxy varnish

✓ Solid state Automatic Voltage Regulator

✓ Self-exciting and self-regulating

✓ Stator winding with 2/3 pitch for improved harmonics

POWER YOUR FUTURE

CONTROL SYSTEM

Control supervision and protection panel is mounted on the genset base frame. The control panel is equipped as follows:

1. Auto Mains Failure Control Panel

Panel equipments:

- ✓ Control with AMF module
- ✓ Static battery charger
- ✓ Emergency stop push button

a) Generating set control module DSE 7320 features:

- The module is used to monitor a mains supply and starts and stops a standby generating set
- ✓ Micro-processor based design
- ✓ Automatic control of mains and generator contactors
- $\checkmark\,$ Monitors engine performance and AC power output
- ✓ LED alarm indication
- ✓ Front panel configuration of timers and alarm trip points
- Easy push button control STOP/RESET - MANUAL –TEST- AUTO – MUTE ALARM – START

b) Metering via LED display:

- ✓ Generator Volts (L-L / L-N)
- ✓ Engine oil pressure (PSI-Bar)
- ✓ Generator Ampere (L1,L2,L3)
- ✓ Engine temperature (° C&° F)
- ✓ Generator Frequency (Hz)
- Plant battery voltsEngine hours run
- ✓ Mains Volts (Ph-Ph/Ph-N)
- ✓ Generator kVA, kWh
- ✓ Generator kW as % of rated kW setting
- ✓ Generator Cos (σ)

DSE 7320

c) Alarms:

- ✓ Over and Under Speed
- ✓ Low and High Battery Volt.
- ✓ Start and Stop Failure
- ✓ Charge fail
- ✓ Over Current
- ✓ Under / Over Generator Voltage
- ✓ Low Oil Pressure
- ✓ Emergency stop
- ✓ High engine temperature
- ✓ kW overload
- ✓ Unbalanced load
- ✓ Independent earth fault trip

d) LED indications

- Four configurable LED's like:
- ✓ Mains available
- ✓ Generator available
- ✓ Mains on load
- ✓ Generator on load

2. Power Outlet Terminal Board Mounted on the Genset Base Frame

OPTIONAL EQUIPMENTS

Diesel Engine

✓ Oil heater

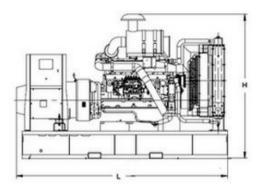
Alternator

- ✓ 3/4 Pole Output Circuit Breaker
- ✓ Anti-condensation Heater
- Panel
- ✓ Charge ammeter
- ✓ Transfer Switch 3 Pole
- ✓ Transfer Switch 4 Pole
- ✓ Earth Fault ,single set

Accessories

- ✓ Bulk fuel tank
- ✓ Automatic filling system
- ✓ Fuel-water separator filter
- ✓ Low fuel level alarm✓ Residential silencer
- $\checkmark\,$ Enclosure or sound proof canopy
- ✓ Trailer
- ✓ Manual oil drain pump
- ✓ Tool kit for maintenance

CHASSIS

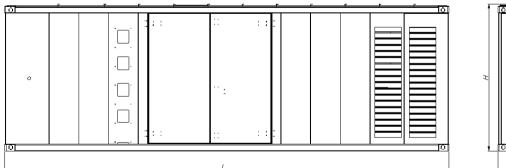


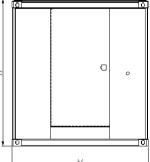
- \checkmark The complete gen-set is mounted as whole on a heavy-duty fabricated, steel base frame
- ✓ Anti-vibration pads are fixed between the engine/ alternator feet and the base frame
- ✓ Base frame design incorporates an integral fuel tank (Up to 1000 kVA)
 ✓ The generating set can be lifted or carefully pushed / pulled by the base frame
- ✓ Dial type fuel gauge and drain plug on the fuel tank
- ✓ Forklift pockets within base frame (up to 500kVA)

DIMENSIONS

OPEN TYPE							
DIMENSIONS (LxWxH)	mm	4560*1850*2300					
DRY WEIGHT	kg	8600					
SOUND ATTENUATED TYPE							
SOUN	D ATTENU	ATED TYPE					
SOUN DIMENSIONS (LxWxH)	D ATTENU	ATED TYPE 7500*2300*2500					

CANOPY





All canopy parts are designed with modular principles

- ✓ Without welding assembly
- Doors on each side
- All metal canopy parts are painted by electrostatic √ polyester powder paint
- Exhaust silencer is protected against environment influences
- √ Thermally insulated engine exhaust system
- ✓ Emergency stop push button is installed outside of the canopy
- ✓ Easy lifting and moving
- ✓ Easy maintenance and operation

