





**Generating Set PROFESSIONAL - Diesel** 

### GE.PK.011/010.PRO+011

1500 rpm - Threephase - 50Hz - 400V Multifunction panel without switching on board



Image for demonstration purposes

### **Standard equipment**

### Canopy Soundproofing

Removable soundproof canopy Painting canopy (RAL) in galvanized sheet steel Soundproofing with class 1 polyester material Handles with key lock and automatic closing Inspection doors for controls and maintenance Inspection doors with hermetic gasket

### Exhaust

Exhaust rain cap Insulated exhaust pipes Internal residential muffler

#### Fuel Supply

Single wall daily tank with bunded base Automatic shutdown system for low fuel level Fuel gauge

#### Handling

n.4 lifting hooks integrated into the bearing structure Loadable side by side for truck transportation

#### Base Frame

Anti-vibrating mounting pads Anti pollution Bunded base

### Engine

Tropicalized radiator

#### Alternator

AVR Automatic Voltage Regulator Impregnation for marine environment IP23

### Panel & connection

**Emergency Stop button** Protection by controller Tamperproof panel IP55 Cable output from the bottom IP44 wiring Start-up battery (pre-charged) Grounding point

#### Documentation

CE conformity declaration User and Maintenance manual Wirings diagrams

#### Normatives

All Generating sets are compliant to CE Marking 2014/30/UE Electromagnetic compatibility 2000/14/CE Noise Emission for outdoor use Factory-designed systems built according to ISO 9001:2015 CEI EN 60204-1:2018 - Electrical equipment of machines













## **Primary data**

General Information		
Speed	RPM	1500
Frequency	Hz	50
PRP	KVA	9
PRP - Prime power	KW	7,2
LTP - Standby power	KVA	10
LTP - Standby power	KW	8,0
Standard Voltage	V	400/230
Current	Α	13,01
Voltage for current calculation	V	400
COSFI	0,8	0,8
General electrical protection		
Circuit-breaker rated current	А	16
Туре		Magnetothermal switch on panel board
Circuit-breaker poles	N	4P
Optional/notes circuit-breaker		Opening coil
Noise level +/- 3dB(A)		
LWA	dB(A)	85
Sound pressure level @ 7 mt	dB(A)	60
Sound pressure level @ 1 mt	dB(A)	69
Fuel Consumption		
TYPE		Diesel
Standard Fuel Tank capacity	lt	90
Autonomy @ 75% load	h	40
Fuel consumption at 100% load	lt/h	3
Fuel consumption at 75% load	lt/h	2,3
Fuel consumption at 50% load	lt/h	1,7
General data		
Rated capacity	Ah	1x70
Auxiliary Voltage	V	12
Exhaust diameter	mm	50
Weight and Dimensions		
Dimensions (L x w x h)	ст	173x92x130
Weight with liquids (excluding optionals and fuel)	Kg (+/-3%)	615





# Engine \_\_\_\_\_\_

Factory		Perkins
Model		403A-11G1
Emissions stage		Stage 0
Speed governor		Mechanic
Radiator	°C	50
Cooling	Tipo	liquid (water + 50% Paraflu11)
Active net power	Kwm	8,4
Nominal net power	CV	11,4
Cycle	Tipo	4 strokes
Injection	Tipo	Indirect
Aspiration	Tipo	Natural
Numbers of cylinders	N	3
Cylinders arrangement		L
Bore	mm	77
Stroke	mm	81
Total displacement	lt	1,131
Engine oil features		15W40-API CI-4/CH-4 ACEA E5-E7
Total oil capacity	lt	4,9
Total coolant capacity	lt	5,2

## Alternator

#### $\ensuremath{^{*}}$ May vary based on stock availability. However, a primary brand will be used.

Factory		Stamford
Model		S0L1-H1
Single-phase Range	KVA	10
Voltage Regulator (voltage accuracy)	+/- %	1
Poles	N°	4
Phases	N°	3+N
Standard windings connection		Star Series
Stator/rotor impregnation		H (Outdoor Temp 40°C)
Efficiency	%	81,2
Engine coupling		Elastic disk
Short circuit current		>= 300% (3In)
Protection degree	IP	23
Cooling system		Self ventilating
Maxium overspeed	rpm	2250
Waveform distortion	%	<5
Exciter		Diode bridge

## Standard operating environmental conditions

Ambient temperature	°C	25
Relative Humidity	%	30
Max altitude	mt	1000






₩ GE.PK.011/010.ST.PRO+011

## Control Systems on board QLE-B-SC-3F-4P-63-O1





operating scheme - schema di funzionamento

### **QLE** Multifunction panel without switching on board

The QLE command and control panel offers outstanding protection, monitoring and control for small and middle size generator sets. Elcos's control module MC2 Plus offers advanced features to meet the most demanding on-site application. Elcos's control module MC2 Plus is designed for offer an easy user interface. Variant without transfer switch. The panel directly manages the QLTS and QC panels. The output line is protected by a magnetothermic breaker with opening coil. The overload and short-circuit protection is managed by the control board.

## Mechanical features

Protection degree	IP	55

## Battery charger

Model		ELCOS - CB1
Maximum output current	Α	2,5
Output DC voltage (selectable)	Vdc	12-24
Input AC voltage (selectable)	Vac	220-260
Frequency	Hz	50-60

### Data Communication

Data connection port	RS-485
Communication protocol	Mod-bus RTU-8N1

### Remotable functions in terminal box

GS start
Mains contactor close/open command (2)
Programmable output - Volt free output

Genset contactor close/open command (1) Remote horn - DC output

(1) Ready to load function (ARS mode without QC or QLTS panel)(1) Genset contactor open and close command (AMF mode with QC or QLTS panel)(2) Mains contactor open and close command (AMF mode with QC or QLTS panel)





### ₩ GE.PK.011/010.ST.PRO+011





Model MC2 Plus
Operating mode AMF - ARS

#### **Specifics**

#### **Applications**

Emergency to the Mains Stand-alone Construction site/Rental Self-production

#### **ENGINE MEASURES**

Fuel tank level % Engine oil pressure BAR (1) Engine Coolant temperature °C (1) Total run time Battery voltage Start-ups counter Engine speed

#### **ALTERNATOR MEASURES**

Generator Voltage L1, L2, L3 Generator Voltage L1-N, L2-N, L3-N Generator frequency Generator current L1, L2, L3 Generator Apparent Power kVA Generator Active Power kW

#### **COMMUNICATION PORTS**

Can-bus port RS485 port with Mod-bus RTU communication USB port for parameters saving and firmware update

#### **EQUIPMENT**

Microprocessor Logic Back-lit display Programmable from display 16 event log Icons management STOP button START button TEST button Reset alarm button Alarm mute button

#### PRE-ALARMS/ ALARMS

Common Alarm

Fuel reserve (pre-alarm) Low fuel level (alarm) Charge alternator failed (dinamo) Low oil pressure (alarm) Oil sensor failed (alarm) High coolant temperature (alarm) Low water level (1) Water in fuel (1) Battery undervoltage Battery overvoltage GS failure to start GS failure to stop Can-bus Failure No Can-bus communication Genset overload L1, L2, L3 phases Genset short circuit Genset overvoltage Genset undervoltage Genset high frequency Genset low frequency overspeed Earth fault (alarm) Maintenance request Emergency button pressed Remote emergency active

Genset negative phase sequence

## VISUALIZATIONS ON CONTROL MODULE/DISPLAY

Pre-alarms Alarms Engine measures Alternator measures Operating mode Genset status Genset contactor status Glow plugs status

#### **CONTROL MODULE FUNCTIONS**

Remote Start and Stop Manual Start and stop Emergency stop button on panel board Remote emergency stop Remote test on load Scheduled start-ups MODBUS commands (Start, Stop, Reset, Test)

 ${\sf Elcos\,MC2\,control\,module\,is\,designed\,for\,diesel}$ 

generating sets. It offers outstanding protection, monitoring and control for small and middle size generator sets.



#### **AAABBB**

#### **OPTIONAL**

<b>⇔</b> F	uel Supp	oly
		1

**O.G-ACO-AT-CI-01** External tank connections for supply only from external tank (g without tank) GE 10/100



O.G-ACO-BT-P1700-400 400 Lt Oversized Fuel Tank on board for BF/PRO (10/20 kVA), (Increased weight and size)





O.G-BAT-BAE-01 Maintenance free high efficiency starter batteries (10/40 kVA)



**O.G-BAT-STB-01** Battery isolator lockable (10/100 kVA)

#### Canopy



**O.G-COF-PV-01** Lift off doors kit (10/100 kVA) for SS and PRO version

#### Electrical on board

0.0	Q-QBM-BMIN-230V-01
0.0	Q-QBM-CPI-BEN-01

O.Q-QLE-K-DIF-M3

Additional price for 230V minimum voltage coil on the modular main switch inside the control panel (check feasibility)

Permanent insulation controller for IT networks up to 230V / 400V. BENDER IR423-D4-1. Adjustable threshold 10  $\div$  300 kohm. (2 DIN rail modules - check feasibility)

Adjustable differential protection only for MC2-PLUS controller for Gen Sets 10/500 kVA (+011 variant)



O.Q-QLE-QBM-COM-AMF25

Additional price for QBM COMAP AMF25 panel replacing the standard QLE-A.



O.Q-QLE-QBM-DSE-7320

Additional price for QBM DSE7320 panel replacing the standard QLE-A.



O.Q-QLE-QPE-MC4

Additional price for QPE-C panel with MC4 replacing the standard QLE-A.

O.Q-QPE-INT-CST-01

GE main switch STATUS contact wired to terminal board inside the QPE panel on board generator (10/40KVA) (no variant +10)

#### Carrie Engine



O.G-MOT-K-40C-01

Engine liquids suitable for -40°C ambient temperature for Gen Sets 10/40 kVA



O.G-MOT-PO-01

Oil change pump for Gen Sets 10/100 kVA





		GE. 11.011/010.51.110
id Stre	O.G-MOT-SC-AC-EL-01	Engine pre-heater 230V with thermostat on board for Gen Sets 10/100 kVA + 130/500 PRO version
in the tree	O.G-MOT-SC-AC-EL-02	Super hot engine heater 230V with thermostat on board for Gen Sets 10/100 kVA
ATS Panels		
Since the second second	QLTS.060A	Wall-mounted ATS switching panel 60A 4P (40 kVA 400V - 20 kVA 230V) Dim. 40 x 16 x 40 cm - 12 kg.
Exhaust		
	O.G-SCA-KS-50	Exhaust flex pipe for drainage (length 3 mt.)
Test		
	MS.CP-LT-01	FAT - Factory Acceptance Test for single Gen Set from 10 to 100 kVA according to our standard procedures in Elcos factory (max 2 hours - max 4 people - max 1 hour of operation)
	MS.CP-SP-01	FAT - Factory Acceptance Test for single custom Gen Set from 10 to 100 kVA max 4 operating hours or parallel system up to 4 units for 1 operating hour, in Elcos factory (max 4 hours - max 4 people )
	MS.CP-ST-01	FAT - Factory Acceptance Test for single Gen Set from 10 to 100 kVA according to our standard procedures in Elcos factory (max 4 hours - max 4 people - max 2 hour of operation)
<b>⇔</b> Vari		
	O.G-VAR-PUN-TER-01	Round earth spike, diam. 20 mm, height 1.5mt, galvanized, complete with clamp and 3m yellow/green cable model FS17 1x35mm² with cable lugs.

#### **PRP**

Engines of this rating provide unlimited hours of usage in a variable load application. The average load factor should not exceed 70% of the engine's prime power rating with a maximum number of 500 operational hours at 100% prime power rating. An overload capability of 10% is available, however, is limited to a period of 1 in every 12 hours

O.G-VAR-PUN-TER-02

#### LTP

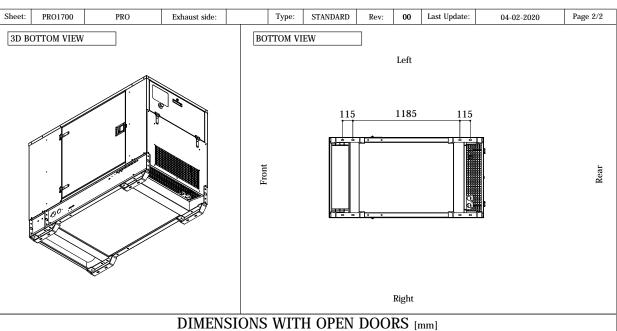
Limited-time running power is defined as the maximum power available, under the agreed operating conditions, for which the generating set is capable of delivering for up to 500h of operation per year with the maintenance intervals. The overload is not allowed.

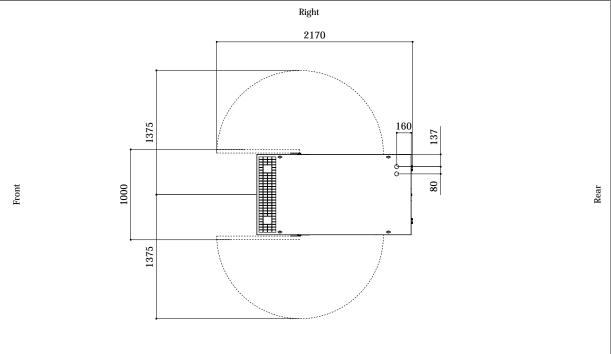
Cross-shaped earth spike, height 1.5mt, galvanized, complete with clamp and 3m

yellow/green cable model FS17 1x35mm<sup>2</sup> with cable lugs.









Note: With Lifting-Off Door Solution consider only canopy dimensions.

(Models with "Control Panel" behind rear door will mount a special cover to protect it)

#### VENTILATION OF THE ROOM

Left

The windows area in the generating set room needs to be (recommended):

Aspiration: 0.26 m2 Expulsion: 0.21m2

ATTENTION: for a correct ventilation the expulsion air and the exaust gas needs to be conveyed in the open-air

IMPORTANT: 1) Form and dimension refer to the generating set on catalogue

2) Form and dimension are subject to change in order to update or improve the products 3) This document can not be copied or trasmitted without ELCOS S.r.l. approval