



Image for demonstration purposes

**Generating Set PROFESSIONAL - Diesel** 

## GE.AI.275/250.PRO+011

1500 rpm - Threephase - 50Hz - 400V Multifunction panel without switching on board



## **Standard equipment**

## Canopy Soundproofing

Removable soundproof canopy Painting canopy (RAL) in galvanized sheet steel Soundproofing with class 1 polyester material Handles with key lock and automatic closing Inspection doors for controls and maintenance Inspection doors with hermetic gasket

### Exhaust

Exhaust rain cap Insulated exhaust pipes Internal residential muffler

### Fuel Supply

Single wall daily tank with bunded base Automatic shutdown system for low fuel level Fuel gauge

## Handling

n.4 lifting hooks integrated into the bearing structure Loadable side by side for truck transportation

### Base Frame

Anti-vibrating mounting pads Anti pollution Bunded base

## Engine

High coolant temperature and low oil pressure shutdown

Oil pressure and coolant temperature gauge (only with QPE or +14 variant)

Engine liquids (oil and antifreeze) Tropicalized radiator

Rotating parts protection

Electronic speed governor

### Alternator

AVR Automatic Voltage Regulator Impregnation for marine environment IP23

#### Panel & connection

**Emergency Stop button** Protection by controller Non-Automatic circuit breaker on panel board Tamperproof panel IP55 Cable output from the bottom IP44 wiring Start-up battery (pre-charged) Grounding point

### **Documentation**

CE conformity declaration User and Maintenance manual Wirings diagrams

#### Normatives 1

All Generating sets are compliant to CE Marking 2014/30/UE Electromagnetic compatibility 2000/14/CE Noise Emission for outdoor use Factory-designed systems built according to ISO 9001:2015 CEI EN 60204-1:2018 - Electrical equipment of machines













## **Primary data**

Dimensions (L x w x h)

Weight with liquids (excluding optionals and fuel)

eed	RPM	1500
Frequency	Hz	50
PRP	KVA	250
PRP - Prime power	KW	200,0
_TP - Standby power	KVA	275
LTP - Standby power	KW	220,0
Standard Voltage	V	400/230
Current	А	361,27
Voltage for current calculation	V	400
COSFI	0,8	0,8
General electrical protection		
Circuit-breaker rated current	А	400
Туре		Non-Automatic circuit breaker on panel board
Circuit-breaker poles	N	4P
Optional/notes circuit-breaker		Opening coil
Noise level +/- 3dB(A)	dB(A)	96
Sound pressure level @ 7 mt	dB(A)	71
	dB(A)	80
Sound pressure level @ 1 mt	dB(A)	80
Sound pressure level @ 1 mt  Fuel Consumption	dB(A)	80 Diesel
Sound pressure level @ 1 mt  Fuel Consumption  TYPE	dB(A)	
Fuel Consumption  TYPE  Standard Fuel Tank capacity		Diesel
Fuel Consumption  TYPE  Standard Fuel Tank capacity  Autonomy @ 75% load	lt	Diesel 250
Fuel Consumption  TYPE  Standard Fuel Tank capacity  Autonomy @ 75% load  Fuel consumption at 100% load	lt h	Diesel 250 7
Fuel Consumption  TYPE  Standard Fuel Tank capacity  Autonomy @ 75% load  Fuel consumption at 100% load  Fuel consumption at 75% load	lt h lt/h	Diesel 250 7 51,5
Fuel Consumption  TYPE  Standard Fuel Tank capacity  Autonomy @ 75% load  Fuel consumption at 100% load  Fuel consumption at 75% load  Fuel consumption at 50% load	lt h lt/h lt/h	Diesel 250 7 51,5 38,8
Fuel Consumption  TYPE  Standard Fuel Tank capacity  Autonomy @ 75% load  Fuel consumption at 100% load  Fuel consumption at 75% load  Fuel consumption at 50% load  Fuel consumption at 50% load	lt h lt/h lt/h	Diesel 250 7 51,5 38,8
Fuel Consumption  TYPE  Standard Fuel Tank capacity  Autonomy @ 75% load  Fuel consumption at 100% load  Fuel consumption at 75% load  Fuel consumption at 50% load  General data  Rated capacity	lt h It/h It/h It/h	Diesel 250 7 51,5 38,8 24,9
Fuel Consumption  TYPE  Standard Fuel Tank capacity  Autonomy @ 75% load  Fuel consumption at 100% load  Fuel consumption at 75% load  Fuel consumption at 50% load  Fuel consumption at 50% load  Auxiliary Voltage	It h It/h It/h Ah	Diesel 250 7 51,5 38,8 24,9
Fuel Consumption  TYPE  Standard Fuel Tank capacity  Autonomy @ 75% load  Fuel consumption at 100% load  Fuel consumption at 75% load  Fuel consumption at 50% load  Fuel consumption at 50% load  General data  Rated capacity  Auxiliary Voltage  Exhaust gas temperature	It h It/h It/h It/h Ah	Diesel 250 7 51,5 38,8 24,9 2x180 24
Fuel Consumption  TYPE  Standard Fuel Tank capacity  Autonomy @ 75% load  Fuel consumption at 100% load  Fuel consumption at 75% load  Fuel consumption at 50% load  Fuel consumption at 50% load  Eucl consumption at 50% load	It h It/h It/h It/h V °C	Diesel 250 7 51,5 38,8 24,9  2x180 24 600

cm

Kg (+/-3%)

343x122x208

2256





## Engine

Factory		FPT
Model		N67TE8P
Emissions stage		Stage 0
Speed governor		Electronic
Radiator	$^{\circ}$	50
Cooling	Tipo	liquid (water + 50% Paraflu11)
Active net power	Kwm	216
Nominal net power	CV	293,5
Cycle	Tipo	4 strokes
Injection	Tipo	Direct
Aspiration	Tipo	Turbo
Numbers of cylinders	N	6
Cylinders arrangement		L
Bore	mm	104
Stroke	mm	132
Total displacement	lt	6,725
Engine oil features		15W40-API CI-4/CH-4 ACEA E5-E7
Engine oil consumption	%	0,3
Total oil capacity	lt	32
Total coolant capacity	lt	25

## Alternato

### \* May vary based on stock availability. However, a primary brand will be used.

Factory		Stamford
Model		UCDI274K
Single-phase Range	KVA	250
Voltage Regulator (voltage accuracy)	+/- %	1
Poles	N°	4
Phases	N°	3+N
Standard windings connection		Star Series Star Series
Stator/rotor impregnation		H (Outdoor Temp 40°C)
Efficiency	%	92,7
Engine coupling		Elastic disk
Short circuit current		>= 300% (3In)
Protection degree	IP	23
Cooling system		Self ventilating
Maxium overspeed	rpm	2250
Waveform distortion	%	<5
Exciter		Diode bridge

# Standard operating environmental conditions


Ambient temperature	$^{\circ}C$	25
Relative Humidity	%	30
Max altitude	mt	1000





## Control Systems on board QLE-B-SC-3F-4P-400-O3





operating scheme - schema di funzionamento

## **QLE** Multifunction panel without switching on board

The QLE command and control panel offers outstanding protection, monitoring and control for small and middle size generator sets. Elcos's control module MC2 Plus offers advanced features to meet the most demanding on-site application. Elcos's control module MC2 Plus is designed for offer an easy user interface. Variant without transfer switch. The panel directly manages the QLTS and QC panels. The output line is protected by a magnetothermic breaker with opening coil. The overload and short-circuit protection is managed by the control board.

## Mechanical features

Protection degree	IF	IP <b>55</b>

## Battery charger

Model		ELCOS - CB1
Maximum output current	Α	2,5
Output DC voltage (selectable)	Vdc	12-24
Input AC voltage (selectable)	Vac	220-260
Frequency	Hz	50-60

## Data Communication

Data connection port	RS-485
Communication protocol	Mod-bus RTU-8N1

## Remotable functions in terminal box

GS start
Mains contactor close/open command (2)
Programmable output - Volt free output

Genset contactor close/open command (1) Remote horn - DC output

(1) Ready to load function (ARS mode without QC or QLTS panel)(1) Genset contactor open and close command (AMF mode with QC or QLTS panel)(2) Mains contactor open and close command (AMF mode with QC or QLTS panel)











Model MC2 Plus
Operating mode AMF - ARS

#### **Specifics**

#### **Applications**

Emergency to the Mains Stand-alone Construction site/Rental Self-production

#### **ENGINE MEASURES**

Fuel tank level % Engine oil pressure BAR (1) Engine Coolant temperature °C (1) Total run time Battery voltage Start-ups counter Engine speed

#### **ALTERNATOR MEASURES**

Generator Voltage L1, L2, L3 Generator Voltage L1-N, L2-N, L3-N Generator frequency Generator current L1, L2, L3 Generator Apparent Power kVA Generator Active Power kW

#### **COMMUNICATION PORTS**

Can-bus port RS485 port with Mod-bus RTU communication USB port for parameters saving and firmware update

#### **EQUIPMENT**

Microprocessor Logic Back-lit display Programmable from display 16 event log Icons management STOP button START button TEST button Reset alarm button Alarm mute button

#### PRE-ALARMS/ ALARMS

Common Alarm

Fuel reserve (pre-alarm) Low fuel level (alarm) Charge alternator failed (dinamo) Low oil pressure (alarm) Oil sensor failed (alarm) High coolant temperature (alarm) Low water level (1) Water in fuel (1) Battery undervoltage Battery overvoltage GS failure to start GS failure to stop Can-bus Failure No Can-bus communication Genset overload L1, L2, L3 phases Genset short circuit Genset overvoltage Genset undervoltage Genset high frequency Genset low frequency overspeed Earth fault (alarm) Maintenance request Emergency button pressed Remote emergency active

Genset negative phase sequence

## VISUALIZATIONS ON CONTROL MODULE/DISPLAY

Pre-alarms Alarms Engine measures Alternator measures Operating mode Genset status Genset contactor status Glow plugs status

#### **CONTROL MODULE FUNCTIONS**

Remote Start and Stop Manual Start and stop Emergency stop button on panel board Remote emergency stop Remote test on load Scheduled start-ups MODBUS commands (Start, Stop, Reset, Test)

Elcos MC2 control module is designed for diesel

generating sets. It offers outstanding protection, monitoring and control for small and middle size generator sets.





# **OPTIONAL**

**AAABBB** 

<b>Fuel Supply</b>	

1	
240	No. of Concession, Name of Street, or other Designation, or other
	100
4960	000

O.G-ACO-AT-CI-02 External tank connections for supply only from external tank (g without tank) GE 130/700



O.G-ACO-BT-P3700-1000 1000 Lt Oversized Fuel Tank on board for BF/PRO (180/250 kVA) (Increased weight and size)



600 Lt Oversized Fuel Tank on board for BF/PRO (180/250 kVA), (Increased weight and size) O.G-ACO-BT-P3700-600

### Batteries



O.G-BAT-BAE-03 Maintenance free high efficiency starter batteries (130/250 kVA)



O.G-BAT-STB-02 Battery isolator lockable(130/700 kVA)

## Canopy



O.G-COF-PV-02 Lift off doors kit for SS versione (130/400 kVA) and PRO version (130/500 KVA)

### Electrical on board

() ()-()KW-KWIW-/30V-0/	itional price for 230V minimum voltage coil on MCCB both on the control panel and on alternator (check feasibility)
-------------------------	---

O O ODM CDI DENI 01	Permanent insulation controller for IT networks up to 230V / 400V. BENDER IR423-D4-1.
O.Q-QBM-CPI-BEN-01	Adjustable threshold 10 ÷ 300 kohm. (2 DIN rail modules - check feasibility)

O.O-OLE-K-DIF-M3	Adjustable differential protection only for MC2-PLUS controller for Gen Sets 10/500 kVA
O.Q QLE K DII MS	(+011 variant)



O.Q-QLE-QBM-COM-AMF25 Additional price for QBM COMAP AMF25 panel replacing the standard QLE-A.



O.Q-QLE-QBM-DSE-7320 Additional price for QBM DSE7320 panel replacing the standard QLE-A.



O.Q-QLE-QPE-MC4 Additional price for QPE-C panel with MC4 replacing the standard QLE-A.

O.Q-QPE-INT-CST-03	STATUS contact GE main switch wired to terminal board inside the QPE panel (130 / 250KVA)
	on board the GENERATOR.

### Engine



O.G-MOT-K-40C-03 Engine liquids suitable for -40°C ambient temperature for Gen Sets 130/250 kVA





				MALY
1		•		
200	GF AI 27	75/250	ST PR	O+011

Ħ	4	-	L
100	5	9	
N	4	٥,	

O.G-MOT-PO-02 Oil change pump for Gen Sets 130/700 kVA



Engine pre-heater 230V with thermostat on board for Gen Sets 10/100 kVA + 130/500 PRO O.G-MOT-SC-AC-EL-01 version



O.G-MOT-SC-AC-EL-03 Super hot engine heater 230V with thermostat on board for Gen Sets 130/250 kVA





O.G-MOV-GC-S2700 Lifting hook (150/250 kVA) PRO Version

#### ATS Panels



QLTS.400A Wall-mounted ATS switching panel 400A 4P (275 kVA 400V) Dim. 80 x 28 x 60 cm - 40 kg.



FAT - Factory Acceptance Test for single Gen Set from 130 to 400 kVA according to our MS.CP-LT-02 standard procedures in Elcos factory (max 2 hours - max 4 people - max 1 hour of operation)



FAT - Factory Acceptance Test for single custom Gen Set from 130 to 400 kVA max 4 operating hours or parallel system up to 4 units for 1 operating hour, in Elcos factory (max 4 hours - max 4 people )



FAT - Factory Acceptance Test for single Gen Set from 130 to 400 kVA according to our MS.CP-ST-02 standard procedures in Elcos factory (max 4 hours - max 4 people - max 2 hour of operation)

#### Vari

O.G-VAR-PUN-TER-01	Round earth spike, diam. 20 mm, height 1.5mt, galvanized, complete with clamp and 3m yellow/green cable model FS17 1x35mm <sup>2</sup> with cable lugs.			

#### O.G-VAR-PUN-TER-02

MS.CP-SP-02

Cross-shaped earth spike, height 1.5mt, galvanized, complete with clamp and 3m yellow/green cable model FS17 1x35mm<sup>2</sup> with cable lugs.

#### **PRP**

Engines of this rating provide unlimited hours of usage in a variable load application. The average load factor should not exceed 70% of the engine's prime power rating with a maximum number of 500 operational hours at 100% prime power rating. An overload capability of 10% is available, however, is limited to a period of 1 in every 12 hours

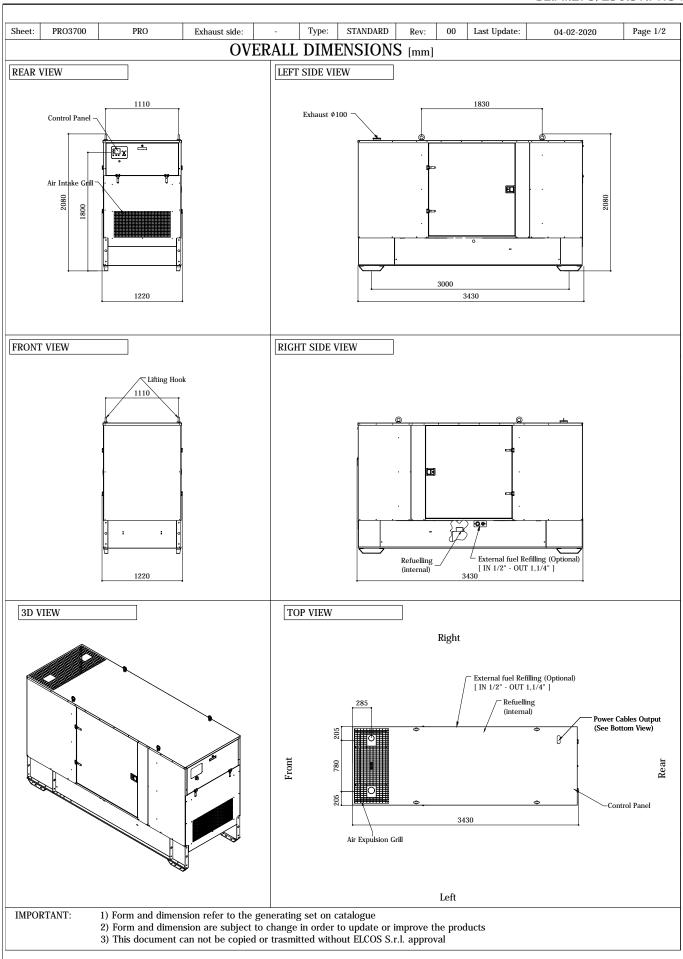
#### **LTP**

Limited-time running power is defined as the maximum power available, under the agreed operating conditions, for which the generating set is capable of delivering for up to 500h of operation per year with the maintenance intervals. The overload is not allowed.

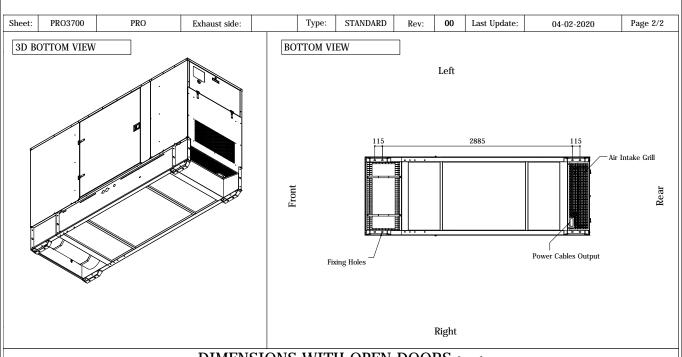




₩ GE.AI.275/250.ST.PRO+011

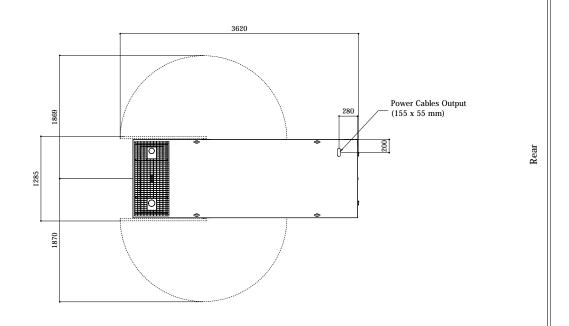






## DIMENSIONS WITH OPEN DOORS [mm]

Right



Note: With Lifting-Off Door Solution consider only canopy dimensions.
(Models with "Control Panel" behind rear door will mount a special cover to protect it)

### VENTILATION OF THE ROOM

The windows area in the generating set room needs to be (recommended):

Aspiration: 0.90 m2 Expulsion: 0.60 m2

ATTENTION: for a correct ventilation the expulsion air and the exaust gas needs to be conveyed in the open-air

IMPORTANT:

- 1) Form and dimension refer to the generating set on catalogue  $\,$
- 2) Form and dimension are subject to change in order to update or improve the products
- 3) This document can not be copied or trasmitted without ELCOS S.r.l. approval