





Generating Set PROFESSIONAL - Diesel

GE.AI.090/080.PRO+011

1500 rpm - Threephase - 50Hz - 400V Multifunction panel without switching on board





Standard equipment

Canopy Soundproofing

Removable soundproof canopy Painting canopy (RAL) in galvanized sheet steel Soundproofing with class 1 polyester material Handles with key lock and automatic closing Inspection doors for controls and maintenance Inspection doors with hermetic gasket

Exhaust

Exhaust rain cap Insulated exhaust pipes Internal residential muffler

Fuel Supply

Single wall daily tank with bunded base Automatic shutdown system for low fuel level Fuel gauge

THANGING

n.4 lifting hooks integrated into the bearing structure Loadable side by side for truck transportation

Base Frame

Anti-vibrating mounting pads Anti pollution Bunded base

Engine

High coolant temperature and low oil pressure shutdown Engine liquids (oil and antifreeze) Tropicalized radiator Rotating parts protection

Alternator

AVR Automatic Voltage Regulator Impregnation for marine environment

Panel & connection

Emergency Stop button Protection by controller Non-Automatic circuit breaker on panel board Tamperproof panel IP55 Cable output from the bottom IP44 wiring Start-up battery (pre-charged) Grounding point

Documentation

CE conformity declaration User and Maintenance manual Wirings diagrams

All Generating sets are compliant to CE Marking 2014/30/UE Electromagnetic compatibility 2000/14/CE Noise Emission for outdoor use Factory-designed systems built according to ISO 9001:2015 CEI EN 60204-1:2018 - Electrical equipment of machines















Primary data

Dimensions (L x w x h)

Weight with liquids (excluding optionals and fuel)

Speed	RPM	1500
Frequency	Hz	50
PRP	KVA	80
PRP - Prime power	KW	64,0
LTP - Standby power	KVA	90
LTP - Standby power	KW	72,0
Standard Voltage	V	400/230
Current	А	115,61
Voltage for current calculation	V	400
COSFI	0,8	0,8
General electrical protection		
Circuit-breaker rated current	А	125
Туре		Non-Automatic circuit breaker on panel board
Circuit-breaker poles	N	4P
Optional/notes circuit-breaker		Opening coil
Noise level +/- 3dB(A)		
LWA	dB(A)	94
	dB(A)	94 69
ound pressure level @ 7 mt		
Sound pressure level @ 7 mt Sound pressure level @ 1 mt	dB(A)	69
Sound pressure level @ 7 mt Sound pressure level @ 1 mt Fuel Consumption	dB(A)	69
Sound pressure level @ 7 mt Sound pressure level @ 1 mt Fuel Consumption TYPE Standard Fuel Tank capacity	dB(A)	69 78
Sound pressure level @ 7 mt Sound pressure level @ 1 mt Fuel Consumption TYPE	dB(A) dB(A)	69 78 Diesel
Sound pressure level @ 7 mt Sound pressure level @ 1 mt Fuel Consumption TYPE Standard Fuel Tank capacity	dB(A) dB(A) It	69 78 Diesel 250
Sound pressure level @ 7 mt Sound pressure level @ 1 mt Fuel Consumption TYPE Standard Fuel Tank capacity Autonomy @ 75% load	dB(A) dB(A) It h	69 78 Diesel 250
Fuel Consumption TYPE Standard Fuel Tank capacity Autonomy @ 75% load Fuel consumption at 100% load Fuel consumption at 75% load	dB(A) dB(A) It h	69 78 Diesel 250 17 19,4
Sound pressure level @ 7 mt Sound pressure level @ 1 mt Fuel Consumption TYPE Standard Fuel Tank capacity Autonomy @ 75% load Fuel consumption at 100% load	dB(A) dB(A) It h It/h	69 78 Diesel 250 17 19,4 15,4
Fuel Consumption TYPE Standard Fuel Tank capacity Autonomy @ 75% load Fuel consumption at 100% load Fuel consumption at 75% load General data	dB(A) dB(A) It h It/h	69 78 Diesel 250 17 19,4 15,4
Fuel Consumption TYPE Standard Fuel Tank capacity Autonomy @ 75% load Fuel consumption at 100% load Fuel consumption at 50% load Fuel consumption at 50% load General data Rated capacity	dB(A) dB(A) It h It/h It/h	69 78 Diesel 250 17 19,4 15,4 9,6
Fuel Consumption TYPE Standard Fuel Tank capacity Autonomy @ 75% load Fuel consumption at 100% load Fuel consumption at 75% load Fuel consumption at 50% load	dB(A) dB(A) It h It/h It/h Ah	69 78 Diesel 250 17 19,4 15,4 9,6
Fuel Consumption TYPE Standard Fuel Tank capacity Autonomy @ 75% load Fuel consumption at 100% load Fuel consumption at 50% load Fuel consumption at 50% load Fuel consumption at 50% load Autonomy @ 75% load Fuel consumption at 50% load	dB(A) dB(A) It h It/h It/h Ah V	69 78 Diesel 250 17 19,4 15,4 9,6
Fuel Consumption TYPE Standard Fuel Tank capacity Autonomy @ 75% load Fuel consumption at 100% load Fuel consumption at 50% load Fuel consumption at 50% load Fuel consumption at 50% load Autonomy @ 75% load Fuel consumption at 50% load Autonomy @ 75% load Fuel consumption at 50% load Autonomy @ 75% load Fuel consumption at 50% load	dB(A) dB(A) It h It/h It/h It/h V °C	69 78 Diesel 250 17 19,4 15,4 9,6 1x120 12 516

251x112x164

1378

Kg (+/-3%)





Engine

Factory		FPT
Model		N45SM3
Emissions stage		Stage 0
Speed governor		Mechanic
Radiator	°C	50
Cooling	Tipo	liquid (water + 50% Paraflu11)
Active net power	Kwm	73,3
Nominal net power	CV	99,6
Cycle	Tipo	4 strokes
Injection	Tipo	Direct
Aspiration	Tipo	Turbo
Numbers of cylinders	N	4
Cylinders arrangement		L
Bore	mm	104
Stroke	mm	132
Total displacement	lt	4,483
Engine oil features		15W40-API CI-4/CH-4 ACEA E5-E7
Total oil capacity	lt	21,3
Total coolant capacity	lt	18,5

Alternator

$\ensuremath{^{*}}$ May vary based on stock availability. However, a primary brand will be used.

Factory		Stamford
Model		UCI224G
Single-phase Range	KVA	85
Voltage Regulator (voltage accuracy)	+/- %	1
Poles	N°	4
Phases	N°	3+N
Standard windings connection		Star Series
Stator/rotor impregnation		H (Outdoor Temp 40°C)
Efficiency	%	90,2
Engine coupling		Elastic disk
Short circuit current		>= 300% (3ln)
Protection degree	IP	23
Cooling system		Self ventilating
Maxium overspeed	rpm	2250
Waveform distortion	%	<5
Exciter		Diode bridge

Standard operating environmental conditions


Ambient temperature	°C	25
Relative Humidity	%	30
Max altitude	mt	1000





Control Systems on board QLE-B-SC-3F-4P-160-O2





operating scheme - schema di funzionamento

QLE Multifunction panel without switching on board

The QLE command and control panel offers outstanding protection, monitoring and control for small and middle size generator sets. Elcos's control module MC2 Plus offers advanced features to meet the most demanding on-site application. Elcos's control module MC2 Plus is designed for offer an easy user interface. Variant without transfer switch. The panel directly manages the QLTS and QC panels. The output line is protected by a magnetothermic breaker with opening coil. The overload and short-circuit protection is managed by the control board.

Mechanical features

Protection degree	IP	55

Battery charger

Model		ELCOS - CB1
Maximum output current	Α	2,5
Output DC voltage (selectable)	Vdc	12-24
Input AC voltage (selectable)	Vac	220-260
Frequency	Hz	50-60

Data Communication

Data connection port	RS-485
Communication protocol	Mod-bus RTU-8N1

Remotable functions in terminal box

GS start
Mains contactor close/open command (2)
Programmable output - Volt free output

Genset contactor close/open command (1) Remote horn - DC output

(1) Ready to load function (ARS mode without QC or QLTS panel)(1) Genset contactor open and close command (AMF mode with QC or QLTS panel)(2) Mains contactor open and close command (AMF mode with QC or QLTS panel)





Control Module



Model MC2 Plus
Operating mode AMF - ARS

Specifics

Applications

Emergency to the Mains Stand-alone Construction site/Rental Self-production

ENGINE MEASURES

Fuel tank level % Engine oil pressure BAR (1) Engine Coolant temperature °C (1) Total run time Battery voltage Start-ups counter Engine speed

ALTERNATOR MEASURES

Generator Voltage L1, L2, L3 Generator Voltage L1-N, L2-N, L3-N Generator frequency Generator current L1, L2, L3 Generator Apparent Power kVA Generator Active Power kW

COMMUNICATION PORTS

Can-bus port RS485 port with Mod-bus RTU communication USB port for parameters saving and firmware update

EQUIPMENT

Microprocessor Logic Back-lit display Programmable from display 16 event log Icons management STOP button START button TEST button Reset alarm button Alarm mute button

PRE-ALARMS/ ALARMS

Common Alarm

Fuel reserve (pre-alarm) Low fuel level (alarm) Charge alternator failed (dinamo) Low oil pressure (alarm) Oil sensor failed (alarm) High coolant temperature (alarm) Low water level (1) Water in fuel (1) Battery undervoltage Battery overvoltage GS failure to start GS failure to stop Can-bus Failure No Can-bus communication Genset overload L1, L2, L3 phases Genset short circuit Genset overvoltage Genset undervoltage Genset high frequency Genset low frequency overspeed Earth fault (alarm) Maintenance request **Emergency button pressed** Remote emergency active

Genset negative phase sequence

VISUALIZATIONS ON CONTROL MODULE/DISPLAY

Pre-alarms
Alarms
Engine measures
Alternator measures
Operating mode
Genset status
Genset contactor status
Glow plugs status

CONTROL MODULE FUNCTIONS

Remote Start and Stop Manual Start and stop Emergency stop button on panel board Remote emergency stop Remote test on load Scheduled start-ups MODBUS commands (Start, Stop, Reset, Test)

 ${\sf Elcos\,MC2\,control\,module\,is\,designed\,for\,diesel}$

generating sets. It offers outstanding protection, monitoring and control for small and middle size generator sets.





AAABBB

OPTIONAL

OPTIONA	L	
Fuel Supply		
Too No.	O.G-ACO-AT-CI-01	External tank connections for supply only from external tank (g without tank) GE 10/100
	O.G-ACO-BT-P2400-600	600 Lt Oversized Fuel Tank on board for BF/PRO(50/100 kVA), (Increased weight and size)
Batteries		
	O.G-BAT-BAE-02	Maintenance free high efficiency starter batteries (50/100 kVA)
	O.G-BAT-STB-01	Battery isolator lockable (10/100 kVA)
Canopy		
	O.G-COF-PV-01	Lift off doors kit (10/100 kVA) for SS and PRO version
Electrical on	board	
	O.Q-QBM-BMIN-230V-02	Additional price for 230V minimum voltage coil on MCCB both on the control panel and on the alternator (check feasibility)
	O.Q-QBM-CPI-BEN-01	Permanent insulation controller for IT networks up to 230V / 400V. BENDER IR423-D4-1. Adjustable threshold 10 \div 300 kohm. (2 DIN rail modules - check feasibility)
	O.Q-QLE-K-DIF-M3	Adjustable differential protection only for MC2-PLUS controller for Gen Sets 10/500 kVA (+011 variant)
Conjugate Conj	O.Q-QLE-QBM-COM-AMF25	Additional price for QBM COMAP AMF25 panel replacing the standard QLE-A.
	O.Q-QLE-QBM-DSE-7320	Additional price for QBM DSE7320 panel replacing the standard QLE-A.
	O.Q-QLE-QPE-MC4	Additional price for QPE-C panel with MC4 replacing the standard QLE-A.
	O.Q-QPE-INT-CST-02	STATUS and TRIP contact GE main switch wired to terminal board inside the QPE panel (50 / 100KVA) on board the generator (no variant +10)
C Engine		
	O.G-MOT-K-40C-02	Engine liquids suitable for -40°C ambient temperature for Gen Sets 50/100 kVA

Oil change pump for Gen Sets 10/100 kVA

O.G-MOT-PO-01





₩ GE.AI.090/080.ST.PRO+011

4		1
200		
	A A MILES	lie e

O.G-MOT-SC-AC-EL-01

Engine pre-heater 230V with thermostat on board for Gen Sets 10/100 kVA + 130/500 PRO version



O.G-MOT-SC-AC-EL-02

Super hot engine heater 230V with thermostat on board for Gen Sets 10/100 kVA





O.G-MOV-GC-S2000

Lifting hook (50/100 kVA) PRO Version

ATS Panels



QLTS.160A

Wall-mounted ATS switching panel 160A 4P (110 kVA 400V) Dim. 50 x 20 x 52 cm - 20 kg.

Test



MS.CP-LT-01

FAT - Factory Acceptance Test for single Gen Set from 10 to 100 kVA according to our standard procedures in Elcos factory (max 2 hours - max 4 people - max 1 hour of operation)



MS.CP-SP-01

FAT - Factory Acceptance Test for single custom Gen Set from 10 to 100 kVA max 4 operating hours or parallel system up to 4 units for 1 operating hour, in Elcos factory (max 4 hours - max 4 people)

MS.CP-ST-01

FAT - Factory Acceptance Test for single Gen Set from 10 to 100 kVA according to our standard procedures in Elcos factory (max 4 hours - max 4 people - max 2 hour of operation)

🗘 Vari

O.G-VAR-PUN-TER-01

Round earth spike, diam. 20 mm, height 1.5mt, galvanized, complete with clamp and 3m yellow/green cable model FS17 1x35mm² with cable lugs.

O.G-VAR-PUN-TER-02

Cross-shaped earth spike, height 1.5mt, galvanized, complete with clamp and 3m yellow/green cable model FS17 1x35mm² with cable lugs.

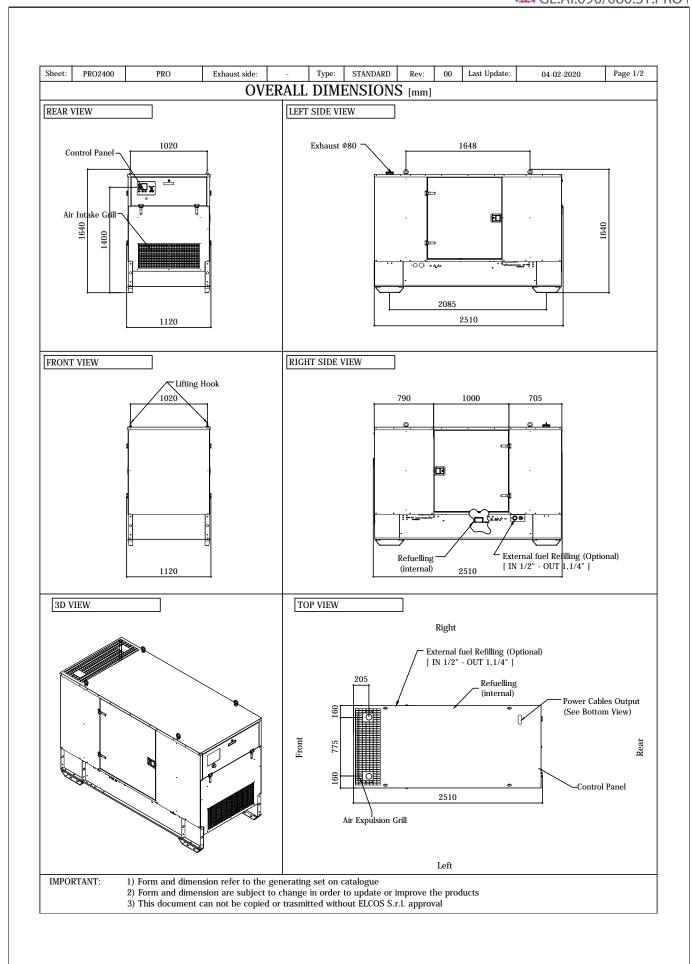
PRP

Engines of this rating provide unlimited hours of usage in a variable load application. The average load factor should not exceed 70% of the engine's prime power rating with a maximum number of 500 operational hours at 100% prime power rating. An overload capability of 10% is available, however, is limited to a period of 1 in every 12 hours

LTP

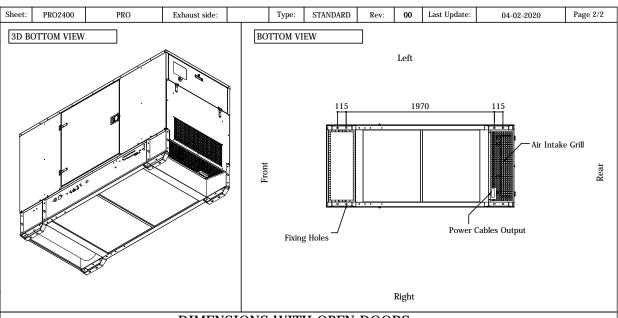
Limited-time running power is defined as the maximum power available, under the agreed operating conditions, for which the generating set is capable of delivering for up to 500h of operation per year with the maintenance intervals. The overload is not allowed.





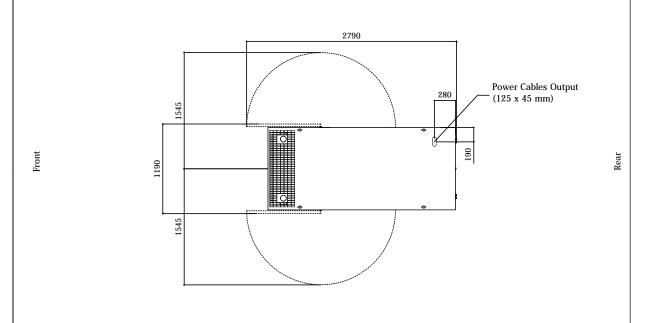






DIMENSIONS WITH OPEN DOORS [mm]

Right



Left

Note: With Lifting-Off Door Solution consider only canopy dimensions. (Models with "Control Panel" behind rear door will mount a special cover to protect it)

VENTILATION OF THE ROOM

The windows area in the generating set room needs to be (recommended):

Aspiration: 0.80 m2 Expulsion: 0.55m2

ATTENTION: for a correct ventilation the expulsion air and the exaust gas needs to be conveyed in the open-air

IMPORTANT: 1) Form and dimension refer to the generating set on catalogue

- 2) Form and dimension are subject to change in order to update or improve the products 3) This document can not be copied or trasmitted without ELCOS S.r.l. approval